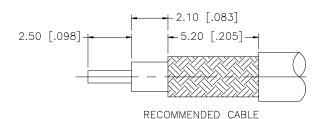
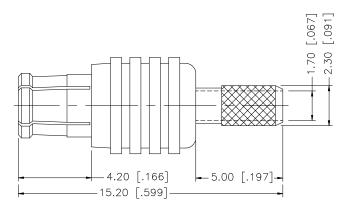
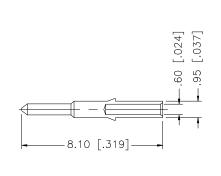
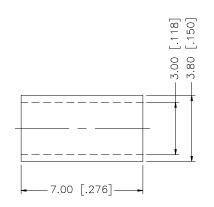
REV.	DATE	DESCRIPTION
А	01/13/99	UPDATE DRAWING
В	05/01/04	UPDATE DRAWING FORMAT
С	11/28/06	NOTE 2: CONTACT PIN TO SOLDER.



STRIPPING DIMENSIONS







NOTE:

- 1. CRIMPED FERRULE HEX CRIMP SIZE .128"
- 2. CONTACT PIN TO SOLDER.

					ι
8					1
7					
6					
5	FERRULE	COPPER	GOLD	1	
4	CONTACT PIN	BRASS	GOLD	1	
3	INSULATOR	TEFLON	NATURAL	1	
2	BODY	BER. COPPER	GOLD	1	
1	HOUSING	BRASS	GOLD	1	
	DESCRIPTION	MATERIAL	FINISH	QTY	

UNLESS OTHERWISE SPECIFIED DIMENSIONS ARE IN MILLIMETERS. DIMENSIONS IN [] ARE IN INCHES AND FOR CUSTOMER REFERANCE ONLY. UNLESS OTHERWISE SPECIFIED TOLERANCES FOR MILLIMETERS ARE: $0.5 - 8mm \pm 0.20mm$ $8 - 30mm \pm 0.40mm$ 30 - 120mm ± 0.50 mm

UNLESS OTHERWISE SPECIFIED TOLERANCES FOR INCHES ARE: $.020 - .315 = \pm 0.007$ " $.315 - 1.180 = \pm 0.015$ " $1.180 - 4.724 = \pm 0.020$ "

DO NOT SCALE DRAWING

E r.		APPROVALS	DATE	A -		
	DRAWN	G.R.S.	11/28/06	A		
	CHECKE	D		PART DESCRIPTION		
	ISSUED					
	SHEET	1 OF 1		PART NO.		
			PART NO.			
	C:/252/252103.DWG			DWG. NO.		

Amphenol Connex

MCX CRIMP PLUG

(FOR RG-174/U,188A/U,316/U)						
PART NO. 252103						
DWG. NO.	252103.DWG		REV. C	SIZE A	SCALE NA	

Mouser Electronics

Authorized Distributor

Click to View Pricing, Inventory, Delivery & Lifecycle Information:

 $\frac{\text{Amphenol}}{\frac{252103}{}}$