

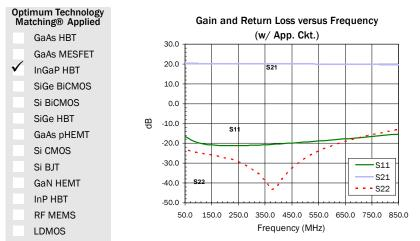
50 MHz to 850 MHz, CASCADABLE ACTIVE BIAS InGaP HBT MMIC AMPLIFIER

Package: SOT-89



Product Description

RFMD's SBB2089Z is a high performance InGaP HBT MMIC amplifier utilizing a Darlington configuration with an active bias network. The active bias network provides stable current over temperature and process Beta variations. Designed to run directly from a 5V supply, the SBB2089Z does not require a dropping resistor as compared to typical Darlington amplifiers. The SBB2089Z product is designed for high linearity 5V gain block applications that require small size and minimal external components. It is internally matched to 50Ω .



Features

- OIP₃=42.8dBm at 240MHz
- P_{1dB}=20.8dBm at 500MHz
- Single Fixed 5V Supply
- Robust 2000V ESD, Class 2
- Patented Thermal Design and Bias Circuit
- Low Thermal Resistance

Applications

- Receiver IF Amplifier
- Cellular, PCS, GSM, UMTS
- Wireless Data, Satellite Terminals

Parameter		Specification		Unit	Condition	
Parameter	Min.	Тур.	Max.	Unit	Condition	
Small Signal Gain		20.0		dB	70MHz	
	18.5	20.0	21.5	dB	240MHz	
	18.5	20.0	21.5	dB	400 MHz	
Output Power at 1dB Compression		20.0		dBm	70MHz	
		20.0		dBm	240 MHz	
	18.5	21.0		dBm	400 MHz	
Third Order Intercept Point		41.0		dBm	70MHz	
		43.0		dBm	240MHz	
	39.0	41.0		dBm	400MHz	
Return Loss		50 to 850		MHz	Minimum 10dB	
Input Return Loss	15.0	20.0		dB	70 MHz to 5000 MHz	
Output Return Loss	11.0	14.0		dB	70 MHz to 5000 MHz	
Noise Figure		2.7	3.7	dB	500 MHz	
Reverse Isolation		22.0		dB	70MHz to 5000MHz	
Thermal Resistance		48.8		°C/W	junction - lead	
Device Operating Voltage		5.0	5.3	V		
Device Operating Current	82.0	90.0	98.0	mA		

Test Conditions: $V_D = 5V$, $I_D = 90$ mA Typ., OIP₃ Tone Spacing = 1 MHz, P_{OUT} per tone = 0 dBm, $T_L = 25$ °C, $Z_S = Z_L = 50\Omega$, Tested with Bias Tees

RF MICRO DEVICES®, RFMD®, Optimum Technology Matching®, Enabling Wireless Connectivity¹⁰⁴, PowerStar®, POLARIS¹⁰⁴ TOTAL RADIO¹⁰⁴ and UttimateBlue¹⁰⁴ are trademarks of RFMD, LLC. BLUETOOTH is a trade mark owned by Bluetooth SIG, Inc., U.S.A. and licensed for use by RFMD. All other trade names, trademarks and registered trademarks are the nonnerty of their resonative owners. ©2006 RF Micro Devices Inc.

rfmd 💹

Absolute Maximum Ratings

Parameter	Rating	Unit
Device Current (I _D)	110	mA
Device Voltage (V _D)	5.5	V
RF Input Power	24	dBm
Junction Temp (T _J)	+150	°C
Operating Temp Range (T_L)	-40 to +85	°C
Storage Temp	+150	°C
Power Dissipation	0.61	W
ESD Rating - Human Body Model (HBM)	Class 2	
Moisture Sensitivity Level	MSL2	

Operation of this device beyond any one of these limits may cause permanent damage. For reliable continuous operation, the device voltage and current must not exceed the maximum operating values specified in the table on page one. Bias Conditions should also satisfy the following expression: $I_DV_D < (T_J - T_L)/R_{TH}$, j-l and $T_L = T_{LEAD}$

Typical RF Performance at Key Operating Frequencies (With Application Circuit)

\$	
	Caution! ESD sensitive device.

Exceeding any one or a combination of the Absolute Maximum Rating conditions may cause permanent damage to the device. Extended application of Absolute Maximum Rating conditions to the device may reduce device reliability. Specified typical perfor-mance or functional operation of the device under Absolute Maximum Rating condi-tions is not implied.

RoHS status based on EUDirective2002/95/EC (at time of this document revision).

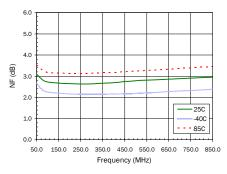
The information in this publication is believed to be accurate and reliable. However, no responsibility is assumed by RF Micro Devices, Inc. ("RFMD") for its use, nor for any infringement of patents, or other rights of third parties, resulting from its use. No license is granted by implication or otherwise under any patent or patent rights of RFMD. RFMD reserves the right to change component circuitry, recommended application circuitry and specifications at any time without prior notice.

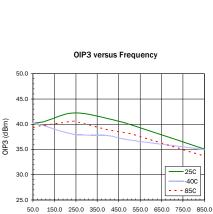
Parameter	Unit	50MHz	70MHz	100	240	400	500	850
				MHz	MHz	MHz	MHz	MHz
Small Signal Gain, S ₂₁	dB	20.0	20.0	20.0	20.0	20.0	20.0	20.0
Output Third Order Intercept Point, OIP3	dBm	40.0	40.0	41.0	42.0	41.0	40.0	35.0
Output Power at 1dB Compression, P _{1dB}	dBm	20.0	20.0	20.0	20.0	20.0	20.0	19.0
Input Return Loss, IRL	dB	15.0	18.0	19.0	20.0	20.0	19.0	16.0
Output Return Loss, ORL	dB	21.0	23.0	24.0	27.0	34.0	30.0	14.0
Reverse Isolation, S_{12}	dB	22.0	22.0	22.0	22.0	22.0	22.0	22.0
Noise Figure, NF	dB	3.1	2.9	2.7	2.6	2.7	2.8	2.9

Test Conditions: $V_{CC}=5V$ I_D=90mA Typ. OIP₃ Tone Spacing=1MHz, P_{OUT} per tone=0dBm T_L=25°C Z_S=Z_L=50 Ω

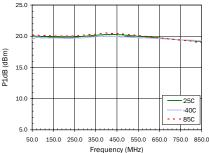
Data on charts taken with Application Circuit

Noise Figure versus Frequency





P1dB versus Frequency



Frequency (MHz)

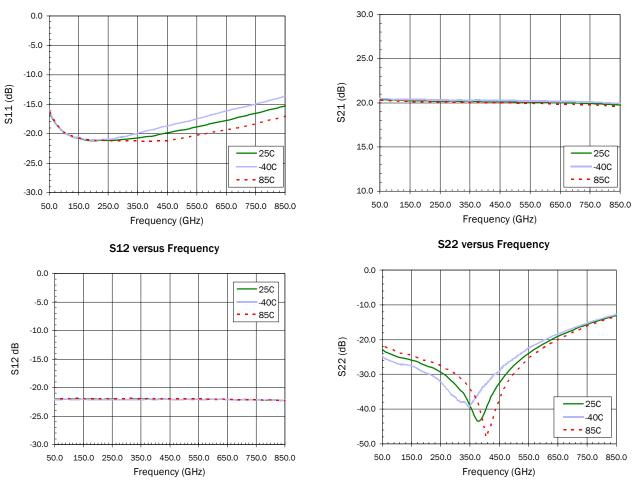


S21 versus Frequency

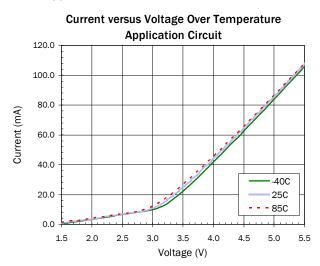


Application Circuit S-Parameters Over Temperature

S11 versus Frequency



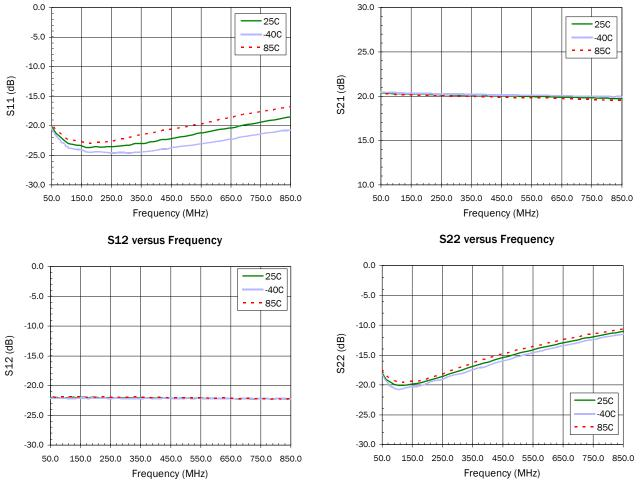
Device Current Over Temperature with Application Circuit



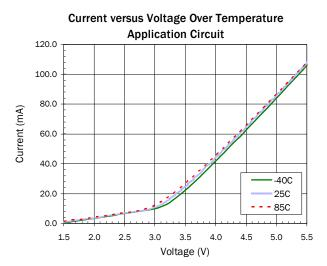


S21 versus Frequency

S-Parameters Over Temperature (Bias Tee) S11 versus Frequency



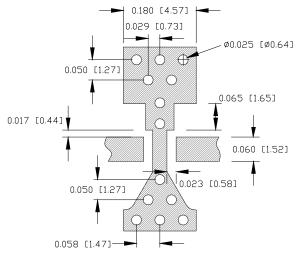
Device Current Over Temperature with Application Circuit





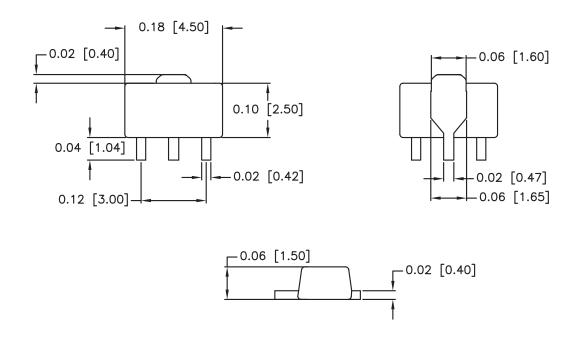
Pin	Function	Description
1	RF IN	RF input pin. This pin requires the use of an external DC blocking capacitor chosen for the frequency of operation.
2, 4	GND	Connection to ground. Use via holes for best performance to reduce lead inductance as close to ground leads as possible.
3	RF OUT/BIAS	RF output and bias pin. DC voltage is present on this pin, therefore a DC blocking capacitor is necessary for proper oper- ation.

Suggested PCB Pad Layout



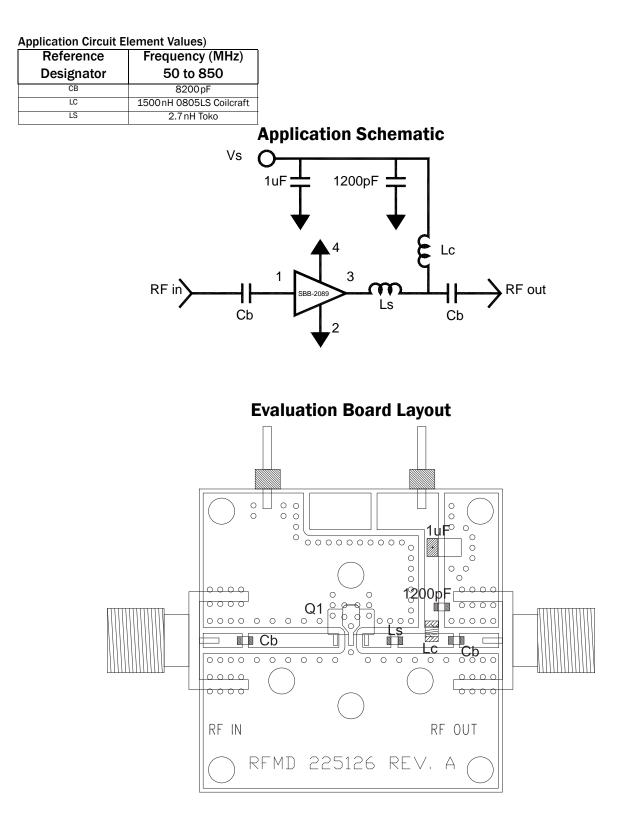
Package Drawing

Dimensions in inches (millimeters) Refer to drawing posted at www.rfmd.com for tolerances.



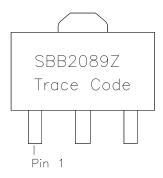








Package Marking



Ordering Information

Ordering Code	Description	
SBB2089Z	7" Reel with 1000 pieces	
SBB2089ZSQ	Sample bag with 25 pieces	
SBB2089ZSR	7" Reel with 100 pieces	
SBB2089ZPCK1	50MHz to 850MHz PCBA with 5-piece sample bag	

Mouser Electronics

Authorized Distributor

Click to View Pricing, Inventory, Delivery & Lifecycle Information:

Qorvo: SBB2089Z